How to Create a selfintroduction Video

Application for OT03-020 - "Immersive English Experience for Study-Abroad Preparation Program"

Guidelines for the introduction video:

Make the video in a quiet location.

- You can use your smartphone.
- Remove your mask.

The video should be no longer than 2 minutes (about 1 minute is fine).

First, introduce yourself:

- Give your name and student ID at the start of the video.
- Do not read your speech. Look at the camera.
 - If using notes, only use keywords, and look at them only if needed.
- Do not have any long pauses. Speak as smoothly as possible.

Evaluation Criteria:

Next, make sure your speech answers the following questions:

- Why do you want to improve your English?
- Why do you want to experience a different culture?
- What have you done to improve your English in the past?
- You can include any other details that you think are relevant.

1. Create a video using your smartphone as a camera

Create an mp4 file (or any other file type that can be uploaded to YouTube).



2. Open the YouTube app.

 Click the + button to share your video on Youtube. 2:42 **4**

Ad APJ Dell Technologies

詳細こちら 🔼



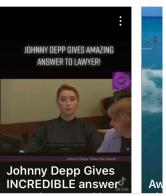


Ted Cruz Storms Off After Questions About Guns, Wants Door Control Inst...

Late Night with Seth Meyers \cdot 1.9M views \cdot 3 days ago









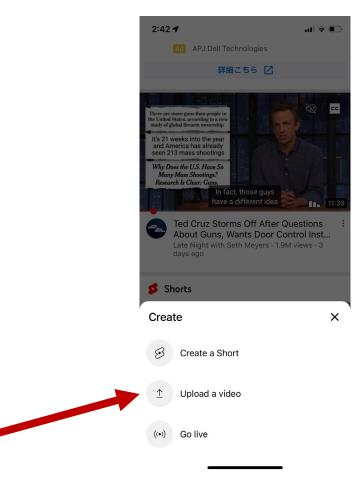




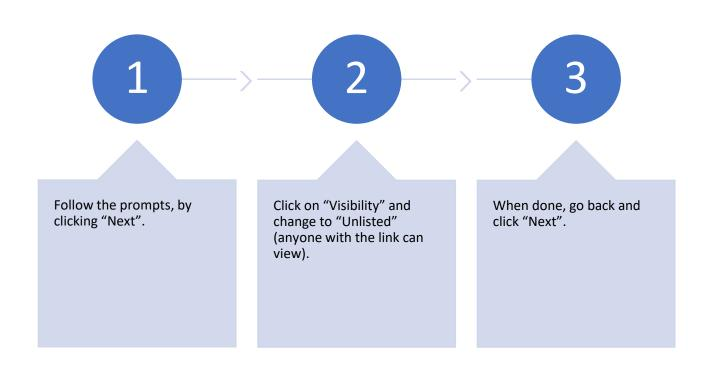




3. Click on 'Upload a video'.



4. Choose your video.

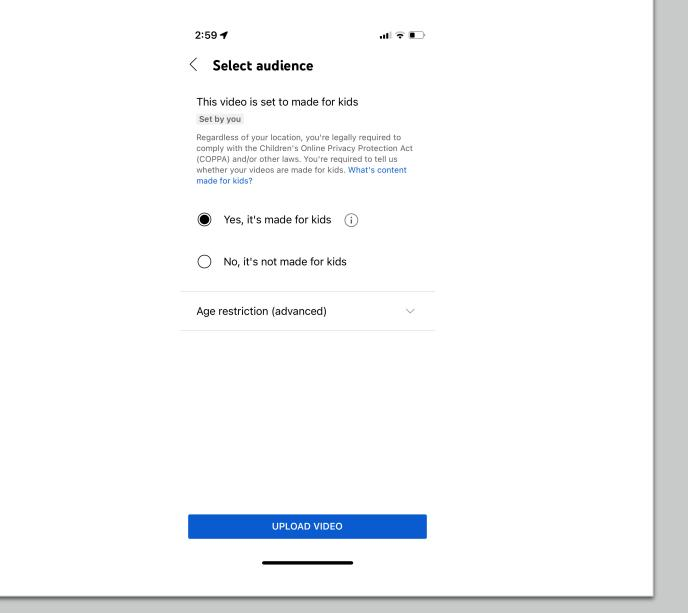


Create a title 0/100 Add description Visibility **Public** Location +Add to playlists ııl 🗢 🕞 3:10 4 < Set visibility Publish now Public Anyone can search for and view Set as instant Premiere Unlisted Anyone with the link can view Private Only people you choose can view Schedule \vee

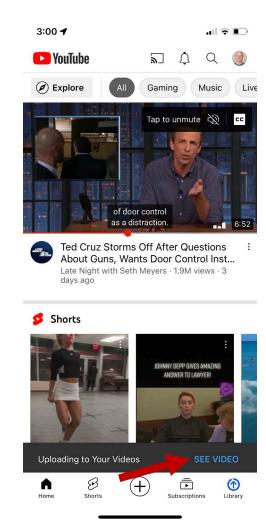
Title

5. Select Audience and Upload

- Select "Yes, it's made for kids".
- Then click on "UPLOAD VIDEO".



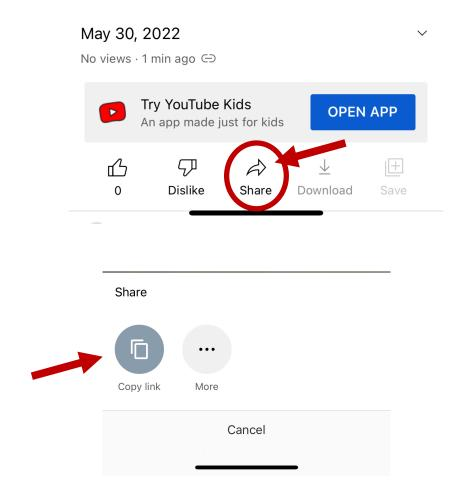
6. Click on "See Video" or "Your Videos".



7. Share the video.

• Click on "Share".

• Then click on "Copy link".



9. Add the URL to your application web page.

Go to this website:

https://forms.gle/W5HsVqFxDivGexnn9.

Fill out the form, adding your name and student ID.

Paste your Youtube video URL where it says "Please add your video URL here."